

SCPR Methodological questionnaire<sup>©SCPR</sup>

PLEASE COMPLETE THIS QUESTIONNAIRE USING THE **Social Inequality 1999** ISSP MODULE AS YOUR REFERENCE.

PLEASE WRITE IN THE NAME OF YOUR COUNTRY: Denmark

RETURN TO: Janet Harkness, ZUMA, PO Box 12 21 55, D-68072 Mannheim, harkness@zuma-mannheim.de

Social Inequalitity 1999)

## Section 1: the questionnaire

1.	Was the ISSP questionnaire translated or adapted in
	any way from the original "British English" version?

Yes	X	$\longrightarrow$	ANSWER Q.2
No		$\longrightarrow$	GO TO Q.3

	IF QUESTIONNAIRE TRANSLATED/ADAPTED	
2a.	Who carried out the translation or adaptation of the questionnaire?	
	A specialist trans	slator
	A member or members of the research	team X
	Other (PLEASE WRITE DETAILS BEL	OW )
b.	Was the quality of the translation or adaptation assessed?	
	····· ··· ···· ·······················	Yes $x \longrightarrow$ <b>ANSWER c</b> .
		No $\longrightarrow$ GO TO d.
C.	How was the quality of the translation or adaptation assessed? PLEASE WRITE IN:	
	embers of the research team carried out a translation of the questionnai	
third m	nember of the research team made the final translation on the backgroun	d of these two translations.
d.	Was the translated/adapted questionnaire pre-tested?	Yes
		No X
e.	Were there any questions, formulations or concepts that caused particular problems when being translated or adapted for your country?	
		Yes → ANSWER f.
		No $x \longrightarrow GO TO Q.3$
	IF 'YES'	
f.	Which questions, formulations, or concepts caused particular problems? <i>PLEASE WRITE IN:</i>	

g.	What did you do about them?
	PLEASE WRITE IN:

## **EVERYONE PLEASE ANSWER**

3.	Which of the following best described how the ISSP module was fielded in your country?
	As an <u>individual</u> survey (that is, the ISSP module was the whole survey) $\boxed{X} \longrightarrow GO TO Q.5$
	As part of a <u>larger</u> survey ──→ ANSWER Q.4

22 country-specific items were added immediately after the *Social Inequality*-module, and immediately prior to the background section. In this manner the inequality-module has not been interrupted.

	IF ISSP WAS PART OF A LARGER SURVEY
4.	What was the approximate position of the Social Inequality module in the larger questionnaire?
	Start of questionnaire
	Middle of questionnaire
	End of questionnaire

#### **EVERYONE PLEASE ANSWER**

5. Were the questions in the Social Inequality module all asked in the prescribed order?

	Yes X
	No
6.	Were all the <u>core</u> ISSP questions included in your questionnaire (by core we mean all items except those that were optional)?
	No - some question(s) from Social Inequality module <u>not</u> included $x \longrightarrow ANSWER Q.7$
	No – some required background ISSP question(s) <u>not</u> included $x \longrightarrow$ <b>ANSWER Q.7</b>
	Social Inequality 1999

## IF ANY CORE ISSP QUESTIONS WERE NOT INCLUDED

7. Please write in details of the items and the reasons why they were not included.

ISSP question number or description of question:

V318 "About how many books were there around your family's house when you were (14/15/16( yeras old)"

## URBRURAL

Reason(s) not included:

Mistake

## Section 2: Sampling

8a. Was your sample designed to be representative of the <u>entire</u> adult population of your country?

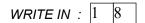
Yes	X	$\rightarrow$	GO TO Q.10
No		$\longrightarrow$	ANSWER Q.9

#### IF NOT DESIGNED TO BE REPRESENTATIVE

9. What groups were excluded from, or under-represented in, your sample design?

## **EVERYONE PLEASE ANSWER**

10. What was the lower age cut-off for your sample?



11. Was there any upper age cut-off for your sample?

Social Inequality 1999

Yes - please write in cut-off	7	4
No cut-off		

12. What were the different stages in your sampling procedure? *PLEASE WRITE IN:* 

#### Simple random sample

# A representative sample was drawn from the *Central National Register* (CPR), from which respondents' names and addresses were identified.

13.	How many of the stages were based purely on probability or random sampling methods - that is, with no 'quota controls' employed?			
	None			
	Some			
	All	X		
14.	Overall, did every member of the population you were sampling have a known, non-zero, probability of selection?			
	Yes, known - and equal - probability	X		GO TO Q.16
	Yes, known - and not equal - probability		$  \longrightarrow$	ANSWER Q.15
	No, not known probability		$  \longrightarrow$	ANSWER Q.15

IF PROBABILITY EITHER NOT EQUAL OR NOT KNOWN	
15. In what way was probability of selection not equal or not known? PLEASE WRITE IN:	

#### **EVERYONE PLEASE ANSWER**

16. What was the final number of issued clusters or sampling points?

No clusters	X		
WRITE IN:			

17.	What was	the sampled	unit that	emerged	from office	sampling?

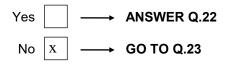
	Address ANSWER Q.18
	Household ANSWER Q.18
	Named individual $\begin{bmatrix} x \end{bmatrix} \longrightarrow $ <b>GO TO Q.19</b>
	Other (PLEASE WRITE IN DETAILS BELOW) ANSWER Q.18
	IF NAMED INDIVIDUAL NOT SAMPLED UNIT
18.	What selection method was used to identify a respondent?
	Kish grid GO TO Q.19
	Birthday method GO TO Q.19
	Quota $\longrightarrow$ GO TO Q.20
	Other (PLEASE WRITE IN DETAILS BELOW) $\longrightarrow$ GO TO Q.19
19.	Were there <u>any</u> quota controls on the type of individual selected to take part in the survey (for example, age or sex controls)?
	Yes $\longrightarrow$ ANSWER Q.20

## IF QUOTA CONTROLS

20. In what way were quota controls used? PLEASE WRITE IN:

## EVERYONE PLEASE ANSWER

21. Was substitution permitted at any stage of your selection process or during fieldwork?



► GO TO Q.21

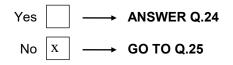
No X

## IF 'YES'

22. In what way was substitution permitted? PLEASE WRITE IN:

## **EVERYONE PLEASE ANSWER**

23. Did you use any stratification factors when drawing your sample?



## IF STRATIFICATION FACTORS USED

24. What stratification factors were used, and at what stage(s) of selection? PLEASE WRITE IN:

#### **EVERYONE PLEASE ANSWER**

25. All in all, what are the known limitations of your achieved sample?

For example: is there differential coverage of particular groups, either because of sample design or response differences?

Higher refusal and other nonresponse rate among the elderly, higher nonresponse rate among immigrants due to language problems.

26. Please fill in the following details about your issued sample. If some categories do not apply, please complete to the highest level of detail possible and use the 'other' box to give more information. If the ISSP survey was conducted with a sub-sample of a larger study, please provide details for the ISSP study, not the larger study.

Total number of <u>starting</u> or <u>issued</u> names/addresses	3 1 6 3
- addresses which could not be traced at all	
- selected respondents who could not be traced (moved, unknown at address)	2 9
addresses established as empty, demolished or containing no private dwellings	
- selected respondent too sick/incapacitated to participate	
- selected respondent away during survey period	4 5
- selected respondent had inadequate understanding of language of survey	
- no contact at selected address	
- no contact with selected person	
- refusal at selected address	
- proxy refusal (on behalf of selected respondent)	
- personal refusal by selected respondent	2 9 2
- other type of unproductive (please write in full details in the box below)	9 7 4
- full productive interview	1 8 2 3
- partial productive interview	

## IF 'OTHER' CATEGORY USED

27. Please give details of what you have included in the 'other' category above.

Most was due to no answer, mail survey (936 respondent). The remaining 38 respondents was omitted from the initial data set because it is another person than the one drawn from the Central Population Register who have answered the questionnaire.

## 28. How were the ISSP questions fielded?

Religion module	Background variables
Face-to-face	
Self-completion (with some interviewer involvement in delivering or collecting)	
Self-completion (postal) X	X
Other (please enter details below)	X

"Other": Telephone-interview with non-respondents.

The questionnaire was fielded as a postal survey (self-completion). Two reminders were send out. If the respondents did not respond to the reminders, telephone-interviews were conducted.

29a. The next group of questions are about interviewers. If no interviewers were used at any point in the ISSP survey, please go to Q30.

	IF INTERVIEWERS USED
b.	Were interviewers paid according to performance (for example, according to the number of interviews they obtained)?
	No
C.	Which, if any, of these rules governed how an interviewer approached an address/household? PLEASE TICK THOSE THAT APPLY
	Calls/visits must be made at different times of day X
	Calls/visits must be made on different days of week X
	Neither of the above
d.	Were interviewers <u>required</u> to make a certain number of calls/visits before they stopped approaching an address or household?
	Minimum number of calls/visits required - please write in number
	No minimum call requirement X
e.	Were any interviews supervised (supervisor accompanies interviewer)?
	Yes - please write in approximate proportion All
	No
	Spcial Inequality 1999

f.	Were any interviews back-checked (check that interview took place, etc.)?					
	Yes - please write in approximate proportion %					
	No	X				
30.	EVERYONE PLEASE ANSWER Were postal or self-completion methods used at					
	at any point during fieldwork?					
	Yes	$x \longrightarrow ANSWER Q.31$				
	No	$\longrightarrow$ GO TO Q.32				
	TAL OR SELF-COMPLETION METHODS USED					
31a.	Were reminder calls made during fieldwork? Yes - write in maximum number					
	No	X				
31b.	Were reminder mailings made during fieldwork?					
	Yes - write in maximum number					
	No	→ GO TO Q.32				
31c.	Please write inn the approximate date of each mailing	D D M M Y Y				
	first mailing start					
	end					
	second mailing start	1 2 0 1 0 1				
	end					
	third mailing start	2 7 0 1 0 1				
	end					
	fourth mailing					
	fourth mailing start					
	end					
31d.	What was included in each mailing?					
	questionnaire letter incentive publicity data protection information information	Other (please write in)				
	second X X					
	third X X X X					

fourth		

## **EVERYONE PLEASE ANSWER**

32.	Please write in the approximate start and end dates of fieldwork.			D	М	Μ	Y	Y	
	Star	t date	2	0	1	2	0	0	
	Enc	d date	2	0	0	5	0	1	

The long period is due to the fact that a supplementary sample was drawn in March and data was collected as described above in the period March-April 2001.

## Section 4: Data

33.	Were any measures of coding reliability employed? Yes		
34.	Were the data from the questionnaire keyed subsequent to the interview (that is, non-CAPI surveys)?		
	Yes	$x \longrightarrow$	ANSWER Q.35
	Nc	$\rightarrow$ $\square$ $\rightarrow$	GO TO Q.36
	IF DATA KEYED		
35.	Was keying verified?		<b>0</b> /
	Yes - please write in approximate level of verification		%
The ap	Nc Pplied dataentry system is CAPI	X	
	EVERYONE PLEASE ANSWER		
36.	Were any reliability checks made on derived variables?		
	Yes	3	
	No	X	
37.	Were data checked/edited to ensure that filter		
	instructions were followed correctly? Yes	; X	
	No		

38.	Were data checked/edited for logic or consistency?	
		Yes X
		No
39.	Were data checked/edited to ensure they fell within permitted ranges?	
		Yes X
		No
40.	Have you answered 'yes' at any or all of questions 37 to 39 above?	
		Yes $x \longrightarrow ANSWER Q.41$
		No→ GO TO Q.42
	IF DATA CHECKED/EDITED	
41.	Were errors corrected individually or automatically (through, for example, a 'forced' edit)?	
		Yes - individual correction X
		Yes - automatic correction
		No - not corrected

# EVERYONE PLEASE ANSWER

42. Were the data weighted or post-stratified?

Yes			ANSWER Q.43
No	X	$\longrightarrow$	FINISH

## IF DATA WEIGHTED

43. Please briefly describe the weighting or post-stratification strategy used.

## THANK YOU VERY MUCH

## NOW PLEASE RETURN THE QUESTIONNAIRE TO THE ADDRESS ON THE FRONT PAGE